

MyCHOIS Consumer Access for "My Treatment Data"

We will begin shortly

To hear the webinar, click "Call Me" in the Audio Connection box and enter your phone number - the WebEx system will call your phone

If you do not see the Audio Connection box, go to the top of your WebEx screen, click "Communicate" > "Audio Connection" > "Join Teleconference"

Coren Smith
Medical Informatics | PSYCKES
Office of Population Health & Evaluation
March 1, 2023

Q&A via WebEx

- All phone lines are muted
- Access "Q&A" box in WebEx menu at the right of your screen; if you expanded the view of the webinar to full screen, hover cursor over green bar at top of screen to see menu
- Type questions using the "Q&A" feature
 - Submit to "all panelists" (default)
 - Please do not use Chat function for Q&A
- Slides will be emailed to attendees after the webinar



Agenda

- MyCHOIS Overview
- Providers Using MyCHOIS
 - Create Consumer Account
 - Reset Consumer Password
- Clients Using MyCHOIS
 - How to request access to MyCHOIS
 - Logging in/creating password
 - Navigating MyCHOIS
 - My Treatment Data
- Future MyCHOIS Consumer Mobile app!
- Training & Technical Assistance

MyCHOIS Overview



What is MyCHOIS?

- My Collaborative Health Outcomes Information System (MyCHOIS) is a PSYCKES application that can be used for both Medicaid and Non-Medicaid clients
- Available in two applications:
 - MyCHOIS in PSYCKES is for provider agency users
 - MyCHOIS Consumer is the client-facing version of PSYCKES, used by clients
 - Coming soon: MyCHOIS Consumer Mobile App for clients



What Data is in MyCHOIS?

- MyCHOIS is a data collection tool; providers and clients can:
 - Enter information in screening and assessment tools, such as a suicide risk assessment or a depression screen
 - Create or upload health documents, such as a safety plan or a Psychiatric Advanced Directive
 - Review an individual's 'My Treatment Data' PSYCKES personal health record
 - Provides educational materials and recovery tools
 - Includes an "About Me" section where a client can provide pertinent details about themselves



Who Can Use MyCHOIS?

- MyCHOIS can be used by any Medicaid provider agency in New York State, including agencies and settings not licensed by OMH
 - Agencies licensed by OMH or OASAS, community-based medical hospitals and medical clinics, Federally Qualified Health Centers, and more!
- Consumers of services from any of the above settings can also gain access to MyCHOIS and its resources
 - Once provided a login/password, clients can access
 MyCHOIS from any internet browser, including logging in from home

MyCHOIS Goals

- MyCHOIS aims to:
 - Increase empowerment, activation and health literacy among consumers
 - Improve doctor-patient communication
 - Promote patient-centered care and recovery
 - Enhance the ability to make data-driven treatment decisions
- Over 100,000 unique MyCHOIS clients, and we hope this will grow significantly as we expand MyCHOIS an create the MyCHOIS Consumer Mobile App

Providers: How to Create Consumer Accounts



Creating a MyCHOIS Consumer Account

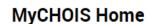
- The PSYCKES team expanded the use of MyCHOIS
 Consumer, so that any provider using PSYCKES can create
 a user ID and password for a client they serve
- Clients can then login to MyCHOIS from any web browser and access features like "My Treatment Data," the clientfacing version of the Clinical Summary, as well as other recovery-oriented tools
- If a provider user doesn't see MyCHOIS in the navigation bar and want to use this feature, they will need to contact the PSYCKES Help Desk at <u>PSYCKES-Help@omh.ny.gov</u>



Statewide Reports

Utilization Reports

MyCHOIS



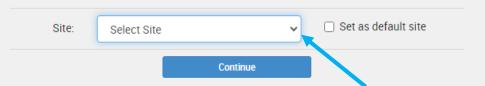
Registrar -

Provider Search

Go to "MyCHOIS" in the navigation bar

Adult Home

Choose a site to access a dashboard of clients and starr



What is MyCHOIS

My QI Report -

My Collaborative Health Outcomes Information System (MyCHOIS) is an interactive, web-based platform of evidence-based tools used by both consumers and providers to promote active participation by consumers in their mental health treatment and recovery. The program aims to increase empowerment, activation and health literacy amongst patients, improve doctor-patient communication, promote patient-centered care and recovery, and enhance the ability to make data-driven treatment decisions.

Recipient Search

The provider-facing portal

- · The Dashboard allows providers to manage their client caseload and staff roster
- Client Overview allows providers to assign, complete, and review clinical assessments and screenings and view PSYCKES Clinical Summary data, if available

The consumer-facing portal

- · My Treatment Data allows Medicaid consumers to view their treatment history
- Recovery Resources contains educational materials and tools that can assist clients in their recovery
- Assessments and Screenings allows consumers to complete different evidencebased questionnaires that have been assigned to them by their prescriber or treatment team.

Recovery Resources

Usage **→**

Educational materials Health Resources » Recovery Videos » Worksheets » Then select a site to access the dashboard for the client you wish to create an account for

Personal Medicine Carus »

Multimedia Tutorials »

Pat Deegan's Recovery Library »

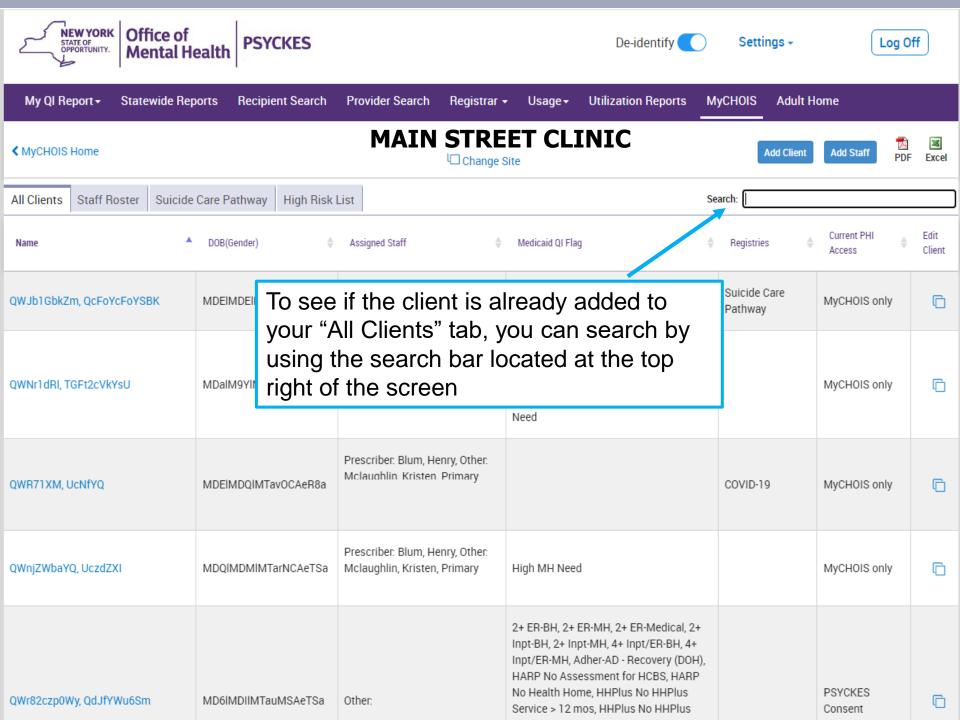
Search:

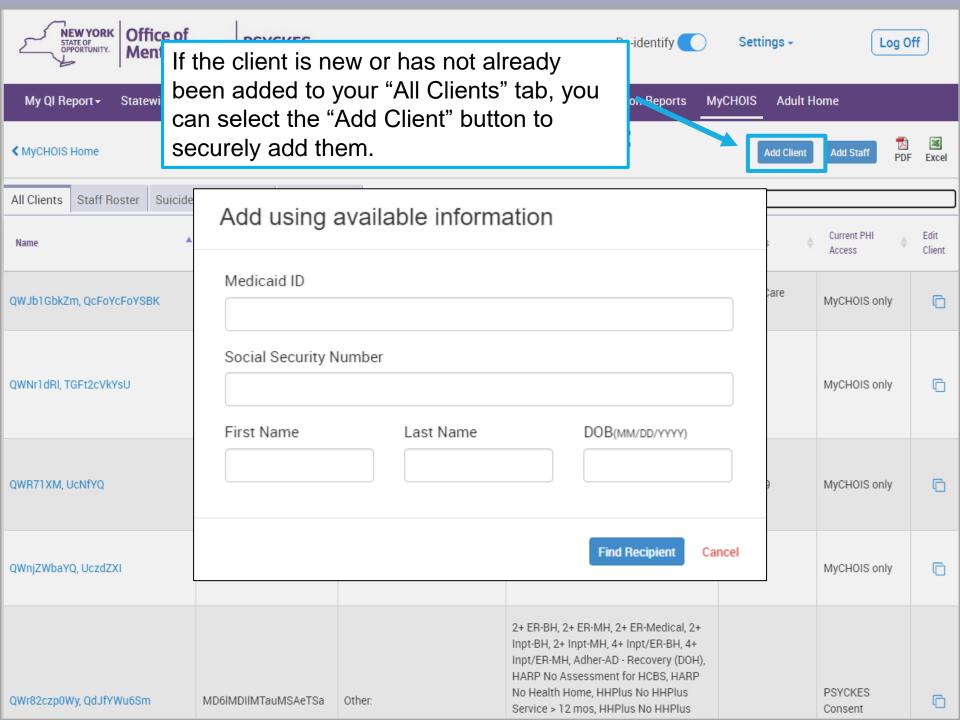
MyCHOIS Access

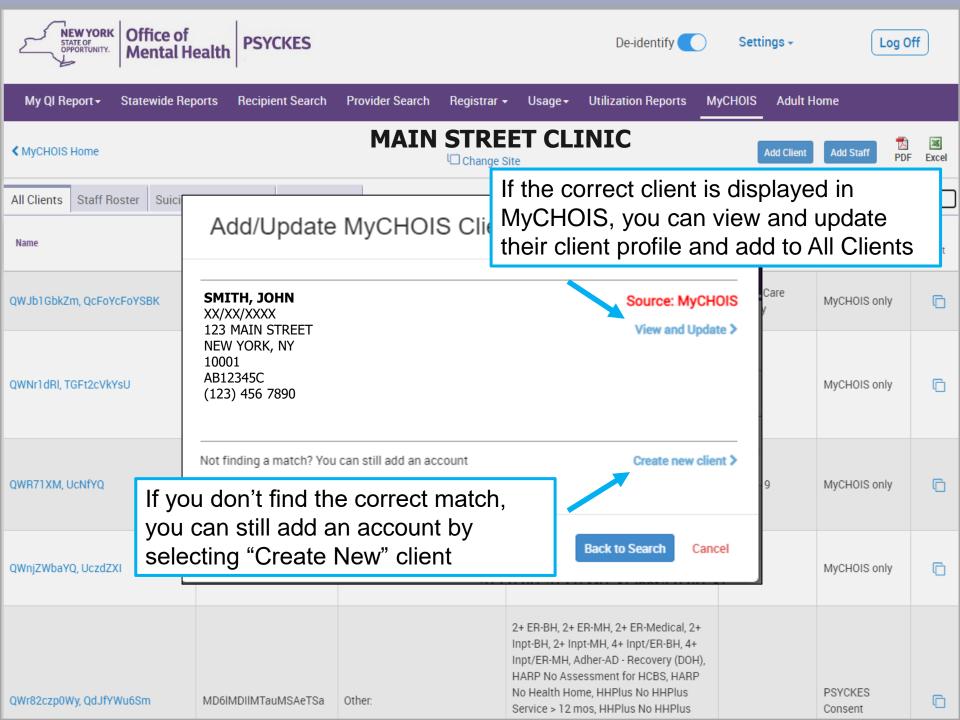
Access to MyCHOIS is managed by the PSYCKES implementation team. To request access to MyCHOIS at your site, contact the PSYCKES team at PSYCKES-Help@omh.ny.gov

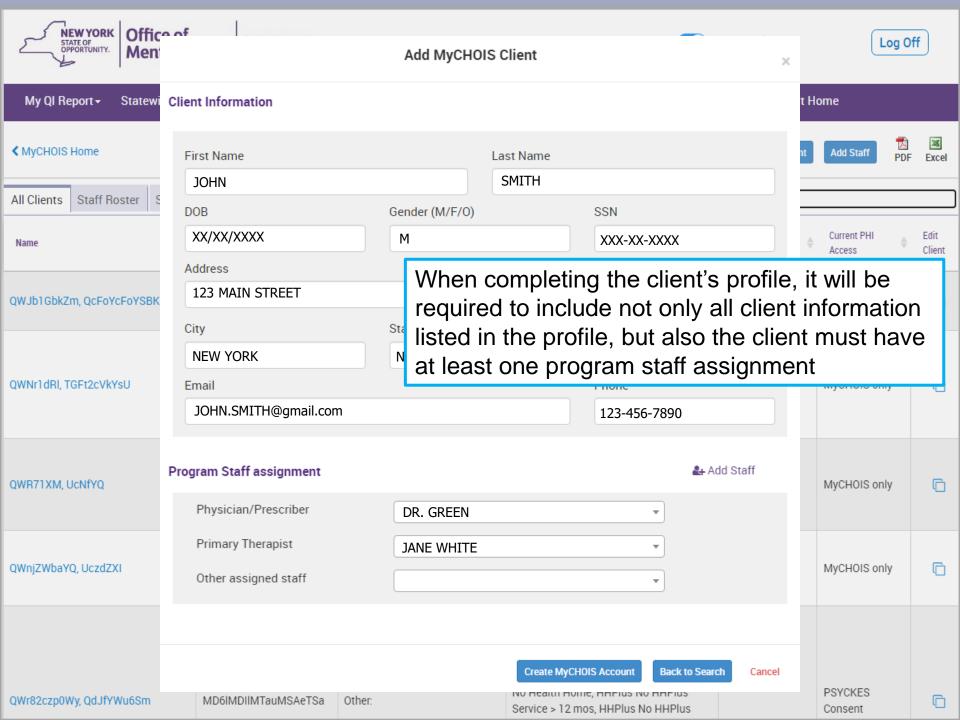
Q

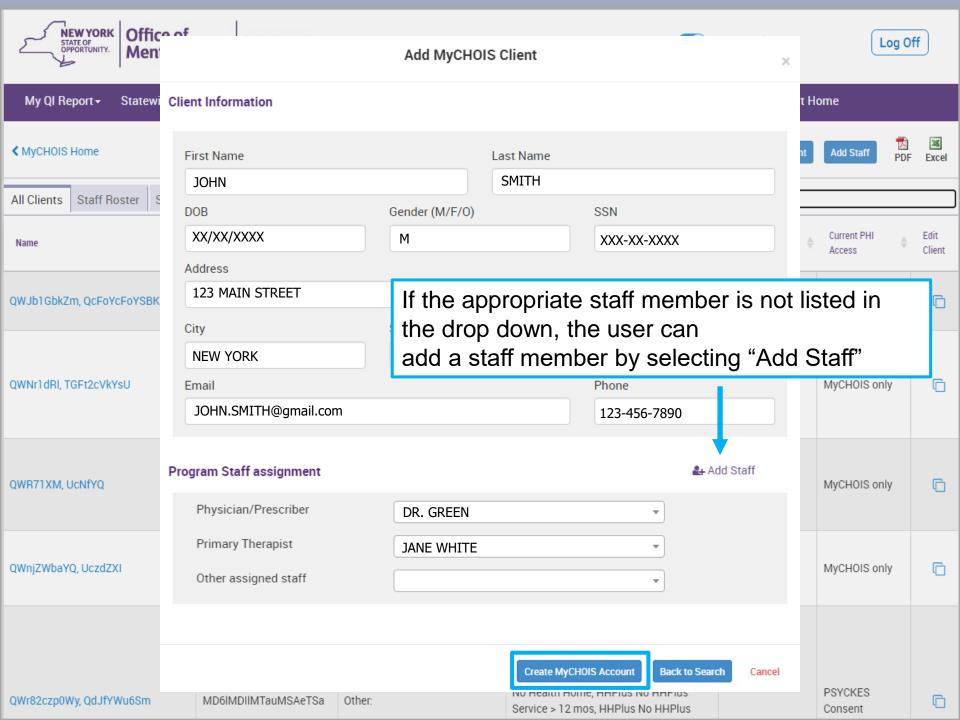
Download MyCHOIS User Guide (PDF)

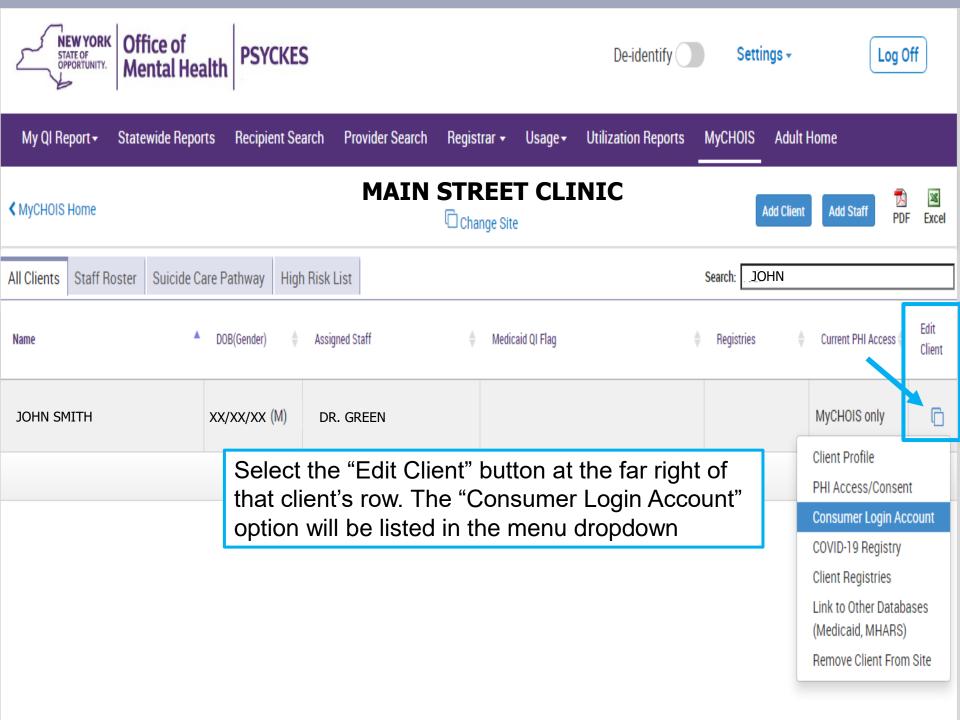


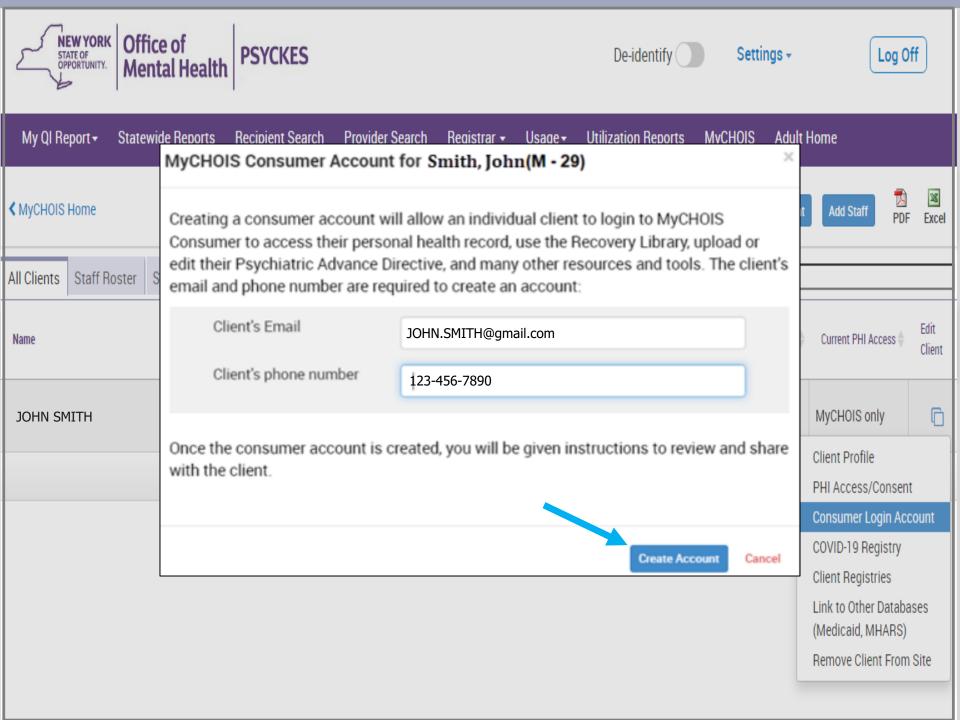


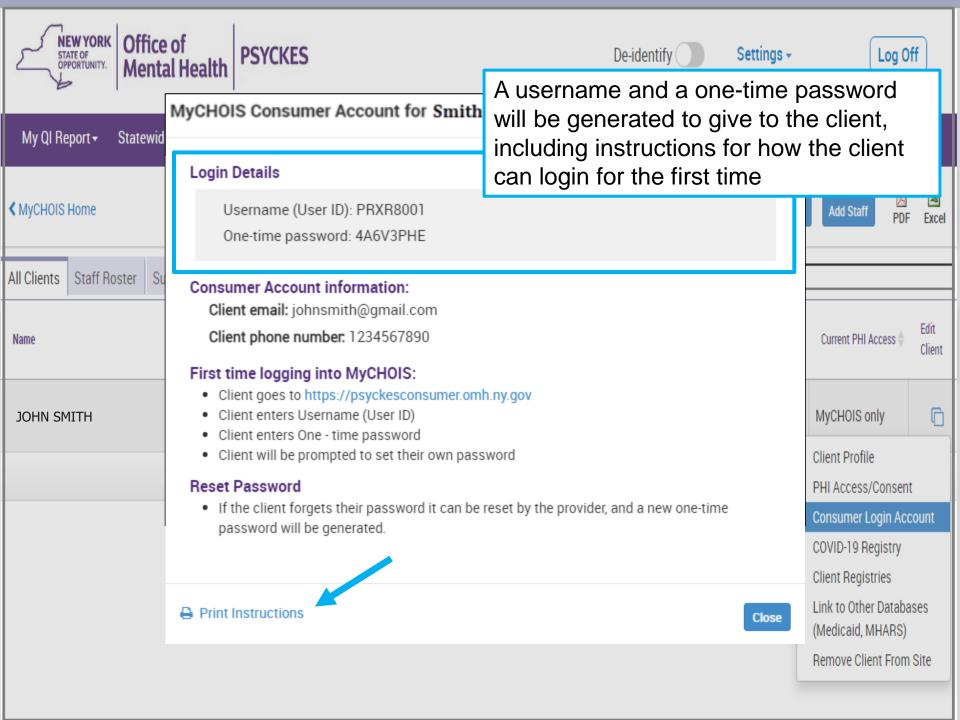


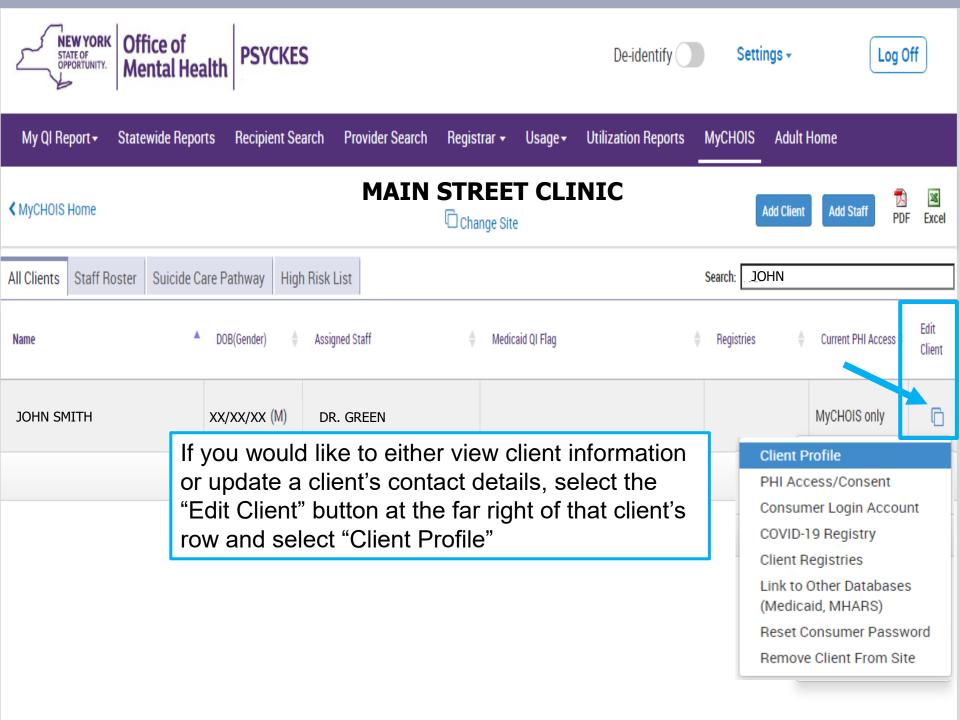


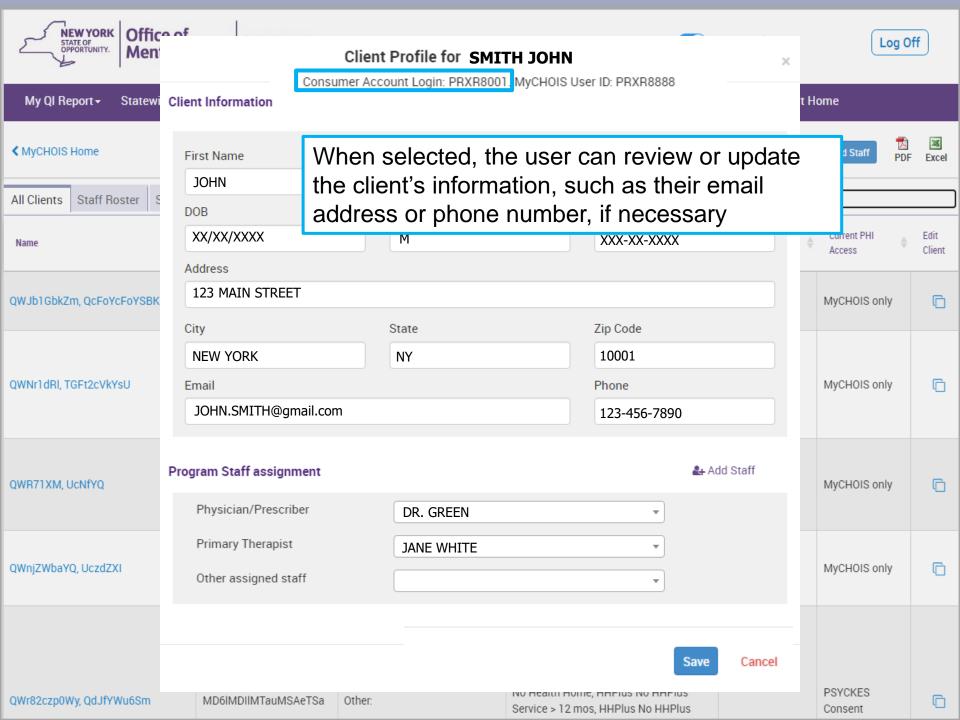


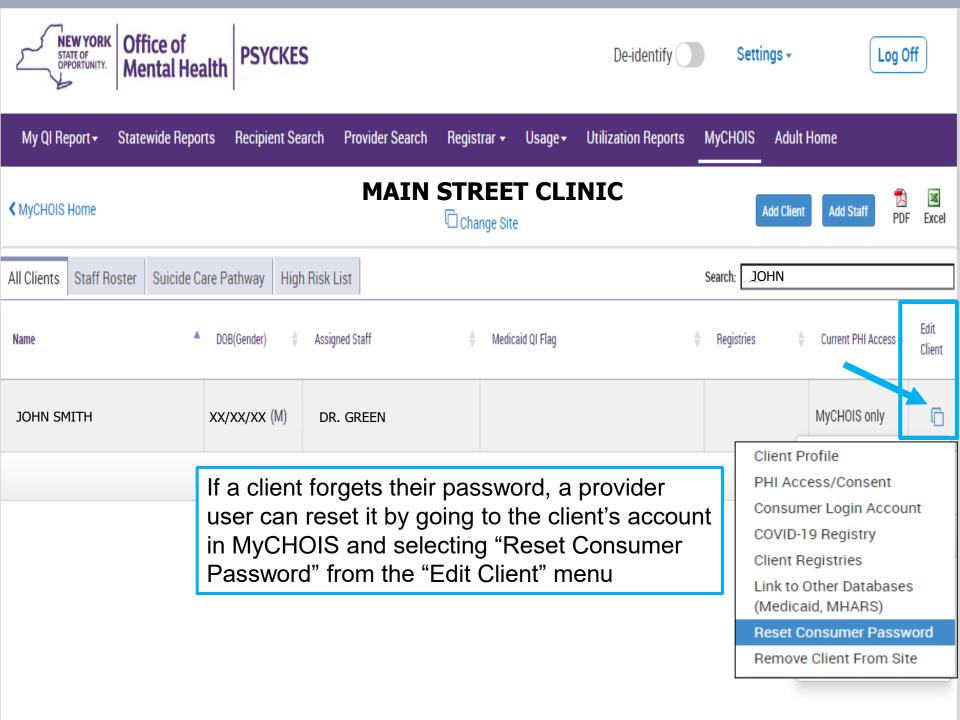


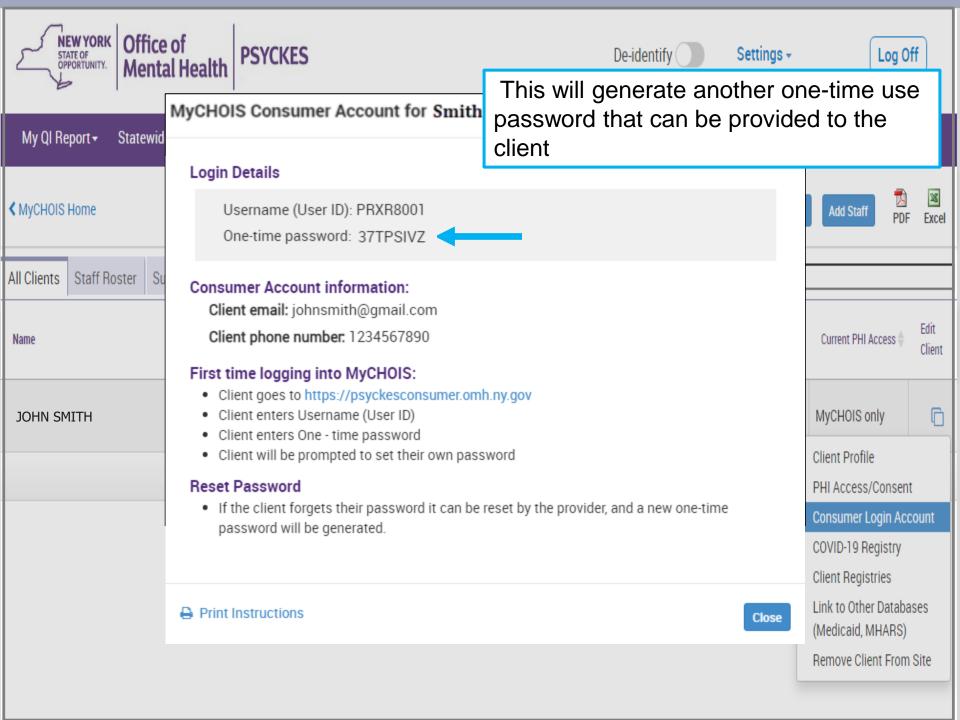












Clients: How to Access MyCHOIS



Requesting MyCHOIS Account:

- If a client is interested in viewing their electronic health information in PSYCKES via a client-facing portal, there are two options:
- Option 1: Provider grants access
 - Client requests a MyCHOIS account from one of their providers they're currently working with who have PSYCKES access
 - Providers can follow the <u>Providers: How to Create</u>
 <u>Consumer Accounts</u> slides in this presentation



Requesting MyCHOIS Account

- Option 2: PSYCKES Help Desk grants access
 - If a client's provider is unable to grant access or the client would prefer to not request from their providers, individuals could reach out to the PSYCKES Help Desk to request that a MyCHOIS account be created
 - Before access can be granted, the PSYCKES Help Desk will need to confirm identity, including:
 - Name and DOB (or Medicaid ID/SSN if available)
 - One form of photo ID OR two forms of non-photo ID
 - The PSYCKES Help Desk can request this information in an encrypted email to protect client's privacy



Office of Mental Health

Government COVID-19 Vaccine Services News

Once you receive your user ID and one-time only password, you'll be ready to log in for the first time by navigating to the PSYCKES Home Page (<u>www.psyckes.com</u>) and selecting 'MyCHOIS' from the left-hand navigation menu

Q Search

Login to PSYCKES

Login Instructions

About PSYCKES

PSYCKES Training

Materials

PSYCKES Training

Webinars

Quality Indicators

Implementing

PSYCKES

Quality Improvement

Collaboratives

MvCHOIS

Contact Us

MyCHOIS

My Collaborative Health Outcomes Information System (MyCHOIS) is a PSYCKES application for individuals receiving behavioral health services.

LOGIN TO MYCHOIS



MyCHOIS User Guides are available in PSYCKES Training Materials

MyCHOIS offers individuals:

- My Treatment Data PSYCKES personal health record
- . The Learning Center Educational materials and recovery tools
- CommonGround Shared decision-making application developed by Pat Deegan, PhD

MyCHOIS aims to:

- increase empowerment, activation and health literacy amongst consumers
- improve doctor-patient communication
- promote patient-centered care and recovery
- · enhance the ability to make data-driven treatment decisions

Comments or questions about the information on this page can be directed to the PSYCKES Team.



Statement of Access and Confidentiality

WARNING: This computer system is solely for the use of authorized users for official purposes. Users of this system have no expectation of privacy in its use. To ensure that the system is functioning properly, individuals using this computer system are subject to having all of their activities monitored and recorded by system personnel. Use of this system evidences an express consent to such monitoring.

Unauthorized or improper use of this system may result in administrative disciplinary action and civil and criminal penalties. By continuing to use this system you indicate your awareness of, and consent to, these terms and conditions of use. If you do not agree to the conditions stated in this warning, LOG OFF IMMEDIATELY.

Private system for authorized use only

Please identify by entering your user ID and password below and click the Login button.		
User ID: Password:	PRXR8001	
Login	On the login page, you will input y	

On the login page, you will input your User ID and one-time only password into the appropriate text fields



? Help 🎉 Español



Password reset screen

If this is your first time logging in, please change your password below. You will be asked to change your password every 6 months.

Your password must be at least 8 characters and have at least 1 number.

Enter New Password:

Re-enter password:

Once you have logged in, you will be prompted to create a new password. The password must be at least 8 characters and have at least 1 number. This new password will be used along with your user ID for all future logins





? Help 🛛 Español 🕞 Log O

Password reset screen

You will be asked to change your password every 6 months.

If this is your first time logging in, please change your password below.

Your password must be at least 8 characters and have at least 1 number.

Enter New Password:

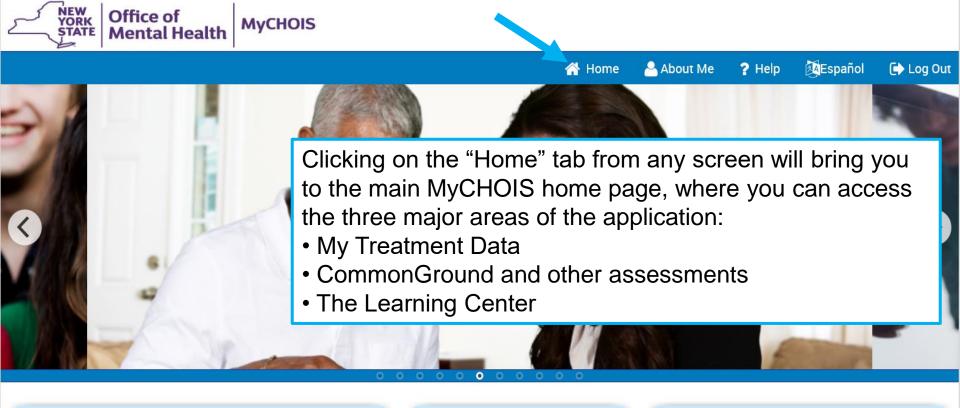
Re-enter password:

Submit

NOTE: If you forget your password after you have created, reach out to your provider/PSYCKES Help and request a password reset. You will be provided another one-time only password that you can use to login to MyCHOIS

Navigating MyCHOIS





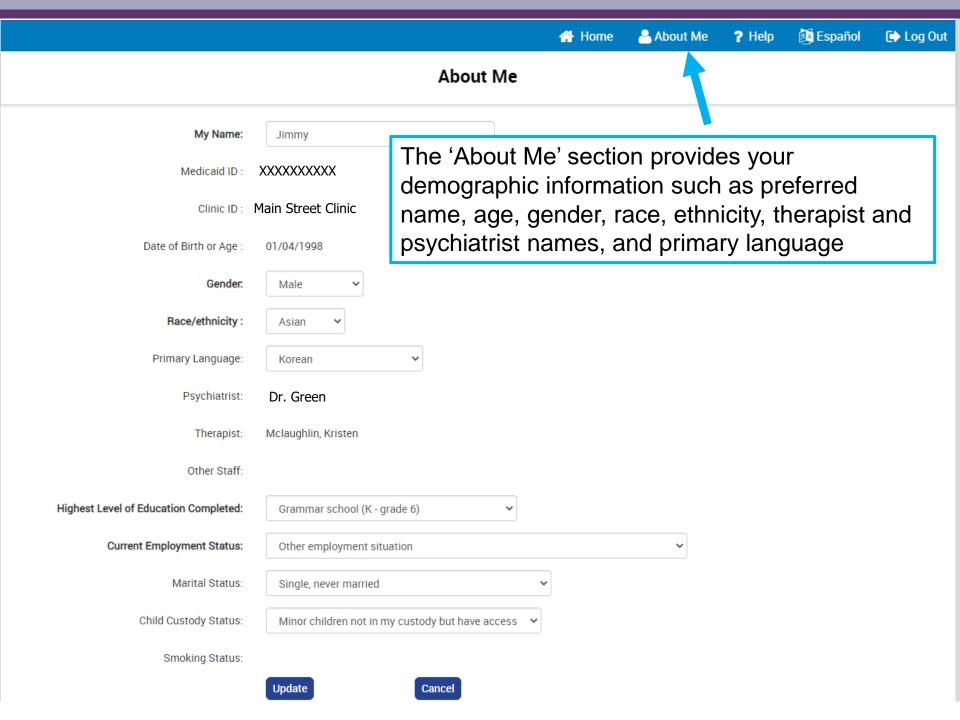


Review my services Review my medications Review my diagnoses Upload a Psychiatric Advanced

Directive • Create or upload a Safety Plan

My Treatment Data

Learnii	ng Center	
Explore a library of resources to support my recov		
Health Resources » Recovery Videos »	Personal Medicine Cards »	
Worksheets »	Multimedia Tutorials » Pat Deegan's Recovery Library »	
Search	Library »	









? Ayuda





The MyCHOIS application is available in English and Spanish. You may switch into Spanish by clicking on the "Español" tab located at the top right of the screen ienvenido a MyCHOIS

CommonGround

PHQ9

PHQ a CSSRS

Revisar mis informes anteriores

- Tomar una encuesta
- Monitorear mi progreso hacia la recuperación
- · Comunicarme con mi médico

Mis datos de tratamiento

- Revisar mis servicios
- Revisar mis medicamentos
- · Revisar mis diagnósticos
- Cargar una directiva psiquiátrica por adelantado
- · Elaborar o cargar un plan de seguridad

Centro de aprendizaje

Explorar una biblioteca de recursos para apoyar mi recuperación

Recursos de salud » Videos de recuperación

Hojas de trabajo »

Tarjetas de medicina personal »

Guías didácticas multimedios »

Biblioteca de recuperación de Pat

Deegan »

Buscar





CommonGround

PHQ9

PHQ to CSSRS

Review my past reports

- · Take a survey
- · Track my recovery progress
- · Communicate with my doctor

My Treatment Data

- Review my services
- · Review my medications
- · Review my diagnoses
- Upload a Psychiatric Advanced Directive
- · Create or upload a Safety Plan

Learning Center

Explore a library of resources to support my recovery

Health Resources » Recovery Videos » Worksheets » Personal Medicine

Cards »

Multimedia Tutorials »
Pat Deegan's Recovery

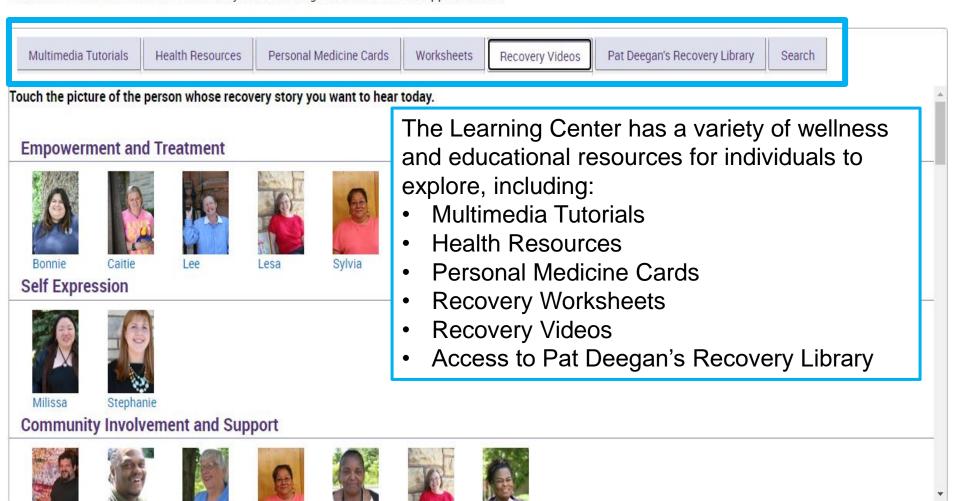
Library »

Search



MyCHOIS Learning Center

Select a topic for links to Multimedia Tutorials, Health Resources, Personal Medicine Cards, Worksheets, Recovery Videos or Pat Deegan's Recovery Library. You are welcome to view these alone or with a MyCHOIS Manager at the Decision Support Center.





What can we help you with?

Pat Deegan's Recovery Library is a tool

which focus on recovery, whole health,

created by and for individuals in recovery

self-advocacy, and medication awareness

2023

Welcome to Recovery Library

What would you like to do today?

The Hope. The Tools. The Inspiration to recover after a diagnosis of mental illness. Library offers resources and tools to support recovery and recovery-oriented practice.



Find Group Content

These pre-designed courses can help you run groups on various topics or provide recoveryoriented training for staff.



Get Inspired by Pat Deegan

Explore Pat Deegan's video reflections on recovery.



Watch a Recovery Video

Hear from real people talking about their lived experience of recovery in these brief videos.



Hidden Gems

These hidden gems are some of my favorites and can be used individually or in groups. Each week I highlight a hidden gem and share how you can use it in your work.



Explore Worksheets to Support Recovery

These worksheets can help support people on their recovery journey.



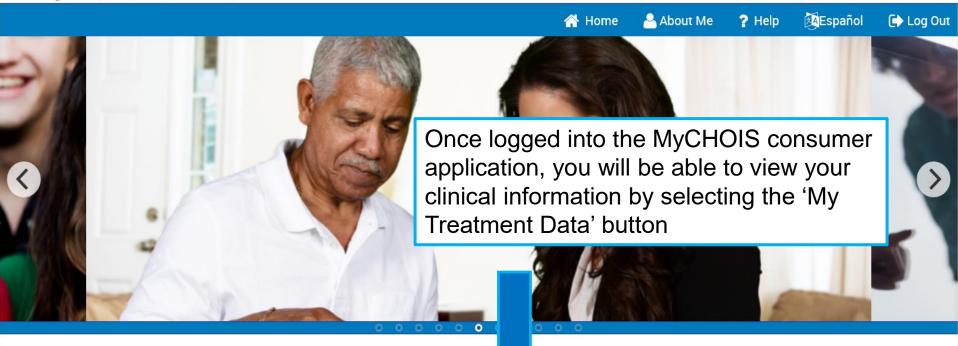
Learn How to Use Recovery Library

Get the most out of the library with this vide tutorial (transcript). It has tips and tutorials for how

My Treatment Data







CommonGround

PHQ9

PHQ to CSSRS

Review my past reports

- · Take a survey
- · Track my recovery progress
- · Communicate with my doctor

My Treatment Data

- · Review my services
- · Review my medications
- · Review my diagnoses
- Upload a Psychiatric Advanced Directive
- · Create or upload a Safety Plan

Learning Center

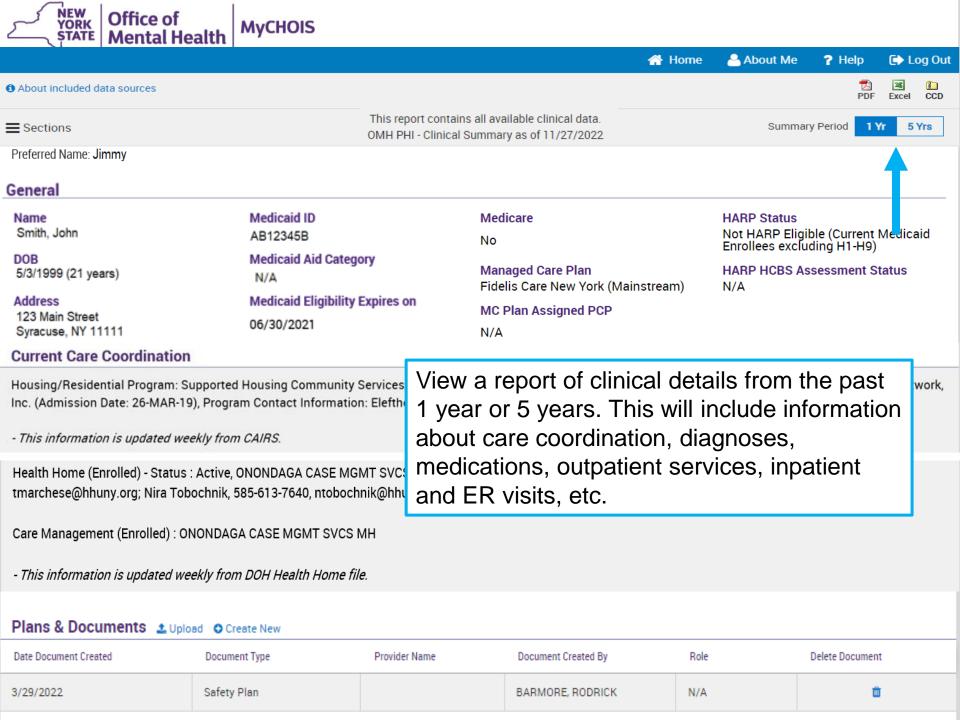
Explore a library of resources to support my recovery

Health Resources »
Recovery Videos »
Worksheets »

Personal Medicine Cards » Multimedia Tutorials » Pat Deegan's Recovery Library »

Search

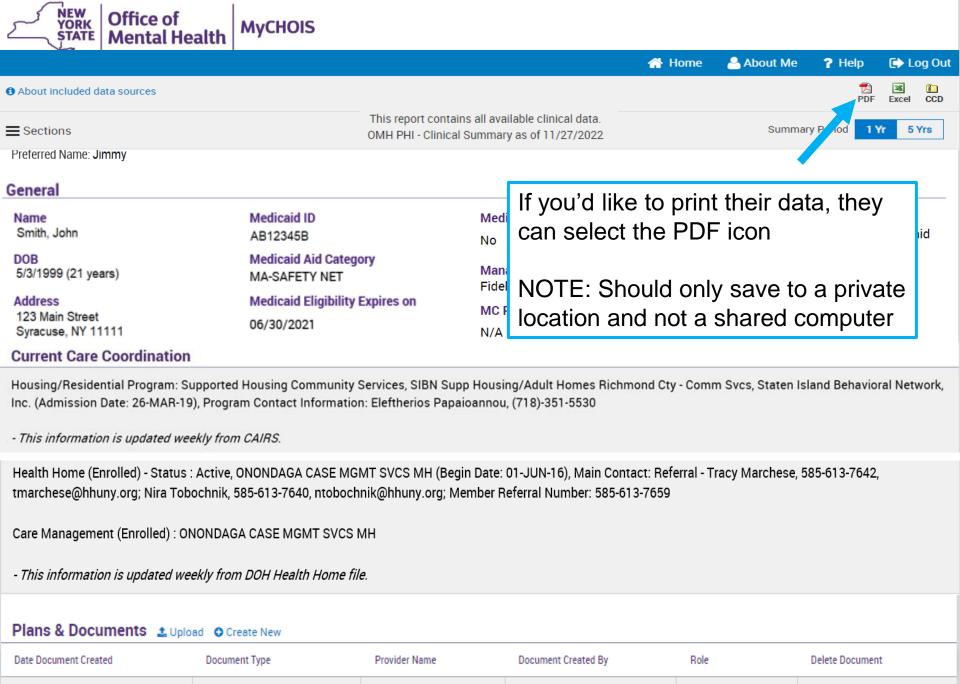
Q



Screenings & Assessments Definitions							Table	Graph		
Assessment Name	Number of Assessments Entered	Last Assessment Date	Last Assessment Provider	Last Assessment Rated by (Role)	Last Assessment Results					
PHQ-9 (depression screening and monitoring)	3	1/2/2021	HUTCHINGS PSYCHIATRIC CENTER	Blatchford, Theresa (Physician/Prescriber)	Moderate Depression (Score	e = 12 out of 27	7)			
Behavioral Health Diagnoses Primary and Secondary Dx (most frequent first)										
Major Depressive Diso	rder • Generalized Anxiety D	visorder								
Medical Diagnoses Primary and Secondary Dx (most frequent first)										
Diseases Of The Diges	tive System		Other disorders of teeth and supporting structures • Diseases of pulp and periapical tissues							
Diseases Of The Eye And Adnexa			Disorders of refraction and accommodation							
Diseases Of The Respiratory System			Chronic sinusitis							
Symptoms, Signs And Abnormal Clinical And Laboratory Findings, Not Elsewhere Classified			Headache • Localized swelling, mass and lump of skin and subcutaneous tissue • Rash and other nonspecific skin eruption							
Care Coordination Details							Graph			
Service Type Provider			First Date Billed			Last Date Billed	Number of bills			
Health Home - Enrolled (DOH MAPP) BESTSELF BEHAVIORAL HE			EALTH INC (HH, CM) 12/1/2020 Curr			Current				
Health Home - Enrolled BESTSELF BEHAVIORAL HE			EALTH INC		3/1/2022 12/1/2022 10			0		

Medication: Behavioral Health Details							Table	Gr	aph		
Drug Class Drug Name			Last Dose*	Last Dose*		Estimated Duration		First Day Last day Picked Up Picked Up			
Antidepressant	Fluoxetine Hcl	Fluoxetine Hcl		40 MG, 2/day 5		Month(s) 3 Week(s) 5 Day(s)		9/7/2022	2/3/2023		0
Antidepressant	Mirtazapine	Mirtazapine			11	11 Month(s) 1 Week(s) 6 Day(s)		3/12/2022	1/26/2023		
Antipsychotic	Cariprazine Hcl (Vraylar)		6 MG, 1/ds	у	11	Month(s) 2 Day(s)		3/16/2022	1/19/2023		
Medication: Medical) Details			·					Table	Gr	aph
Drug Class	Drug Name		Last Dose*	Last Dose*		Estimated Duration		First Day Picked Up	Last day Picked Up		
Proton Pump Inhibitors	Omeprazole		20 MG, 1/d	iay		1 Month(s) 2 Day(s)		2/13/2023	2/13/2023		0
5-HT3 Receptor Antagonists	Ondansetron	Ondansetron		8 MG, 2.86/day		2 Week(s)		2/13/2023	23 2/13/2023		
Surfactant Laxatives	Docusate Sodium	Docusate Sodium		100 MG, 2/day		1 Month(s)		9/1/2022	9/1/2022		0
Nonsteroidal Anti-inflammatory Agents (NSAIDs)	Ibuprofen		600 MG, 3	600 MG, 3.75/day		1 Week(s) 1 Day(s)		9/1/2022	9/1/2022		0
Behavioral Health Services Details									Table	Gr	aph
Service Type Provider		First Date Billed	Last Date Billed	Number of Visits		Most Recent Primary Diagnosis	Most Recent Procedures (Last 3 Months)				
Clinic - MH State Psych Center (Source: State PC data)	HUTCHINGS PC	6/15/2020		5		Major Depressive Disorder	-Of	fice/Outpatient V	lisit (isit		0
Clinic - MH Specialty Main Street Mental Health		1/17/2020	5/1/2020	20		Post-traumatic stress disorder, unspecified	- Office/Outpatient Visit Est - Psytx W Pt 45 Minutes - Psytx W Pt W E/M 30 Min		tes		
Employment - Intensive Employment Support			2/6/2020	2/6/2020 2		Post-traumatic stress disorder, chronic		- Supported Employ, Per 15 N			
Medical Outpatient Services Details											
No Medicaid claims for this data type in the past 1 year											

Hospital/ER/Crisis Se	rvices 🗇 Details	5							Table	Grap	ph
Service Type	Provider		Admission	Discharge Date/Last Date Billed	Length of Stay	Most Recent Primary Di	agnosis	Procedure(s) (Per Visit)			
ER - Medical	MASSENA HOSPI	TAL INC	1/23/2022	1/23/2022	1	Generalized Abdomir Pain	nal	- Assay Of Amylase - Assay Of Lipase - Complete Cbc W/Auto - Comprehen Metabolic - Ct Abd & Pelvis W/O Co - Drug Test Prsmv Dir Op - Emergency Dept Visit - Urinalysis Auto W/O So	Panel ontrast ot Obs		
Inpatient - MH	OSWEGO HOSPIT	AL	11/19/2020	11/24/2020	5	Major Depressive Di Recurrent Severe Wi Psychotic Features					
Dental Details											
No Medicaid claims for this data type in the past 5 years											
Vision Details											
No Medicaid claims for this data type in the past 5 years											
Living Support/Residential Treatment Details							Table	Gra	aph		
Program/Type Prov			ne	First Date of Service (last 5 years) Last Date Bill				Last Date Billed	Number of Vis	its	
Housing - Apartment Treatment I OMH CAIRS)	Model (Source:	North Count	ry Transitional Li	ving Servs, Inc.	2	/18/2020		5/6/2020			
Laboratory & Pathology 🗅 Details									Table	Gra	ph
Program/Type		Test N	lame			Date Billed	Provider				
Emergency			/ Exam Chest 1 Vi	ew		5/14/2021	PARK A	VENUE ASSOCIATES IN I	ATES IN RADIOLOGY		
								P	1		



BARMORE, RODRICK

N/A

Safety Plan

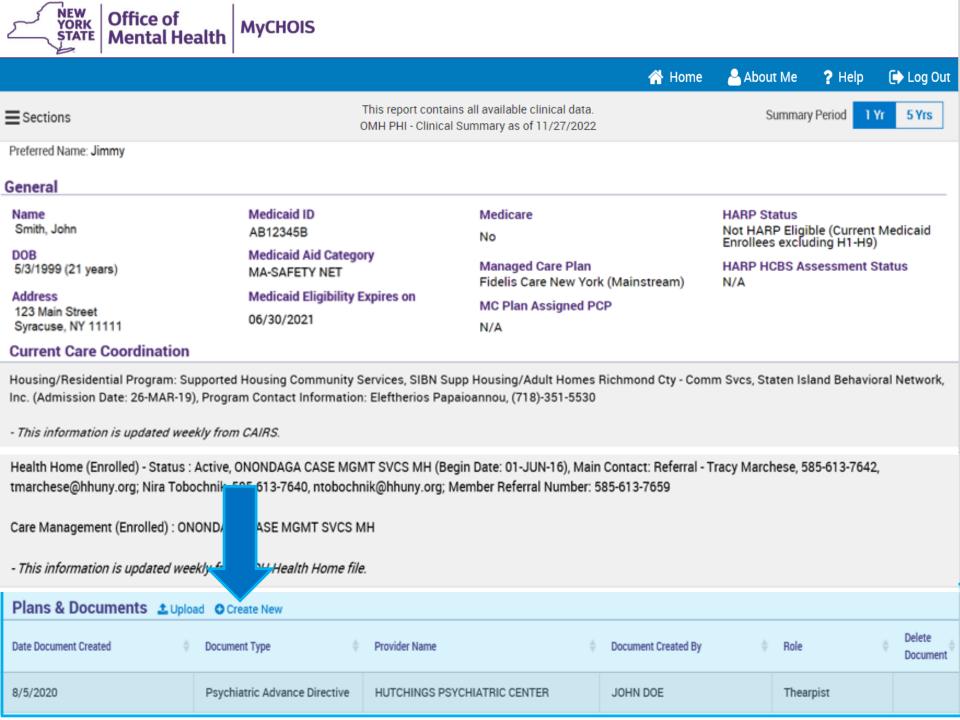
3/29/2022

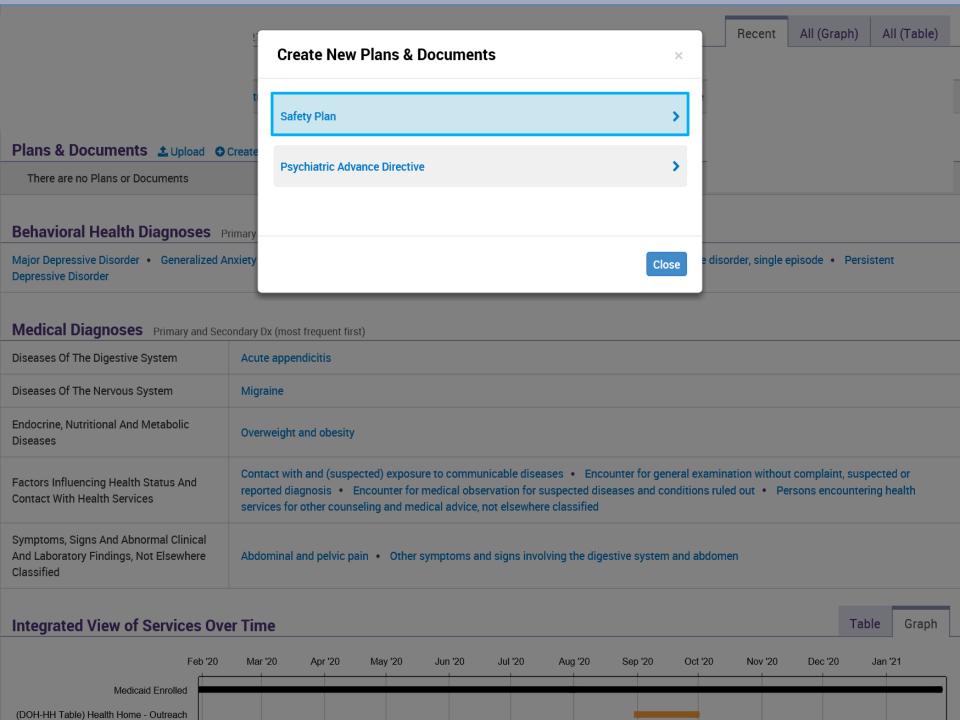
Plans & Documents



Plans & Documents

- Clients can upload their own documents into their My Treatment Data under the "Plans and Documents" section
- Clients also can create a Safety Plan or Psychiatric Advance Directive by utilizing the available templates in the "Create New" function under "Plans and Documents" section
- These documents will be available to the client as well as to their providers (with client consent) to assist in making informed decisions about their care





Safety P	lan Smith, John *	Date Document Created: 03/29/2022	
Step 1:	Warning signs (thoughts, images, feelings, behaviors) that a crisis	s may be developing:	
1.	*		
2.	*		
3.			
Step 2:	Internal coping strategies - Things I can do to take my mind off my calming activities):	y problems without contacting another person (distracting and	
1.	*		
2.	*		
3.		/	
Step 3:	People and social settings that provide distraction:		
1. Name	*	// Phone	
2. Name		Phone	
3. Place	* 4.	. Place	
Step 4:	People I can ask for help with the crisis:		
1. Name	*	// Phone	
2. Name	*	// Phone	
3. Name		// Phone	

Sten 5:

Professionals or agencies I can contact during a crisis:

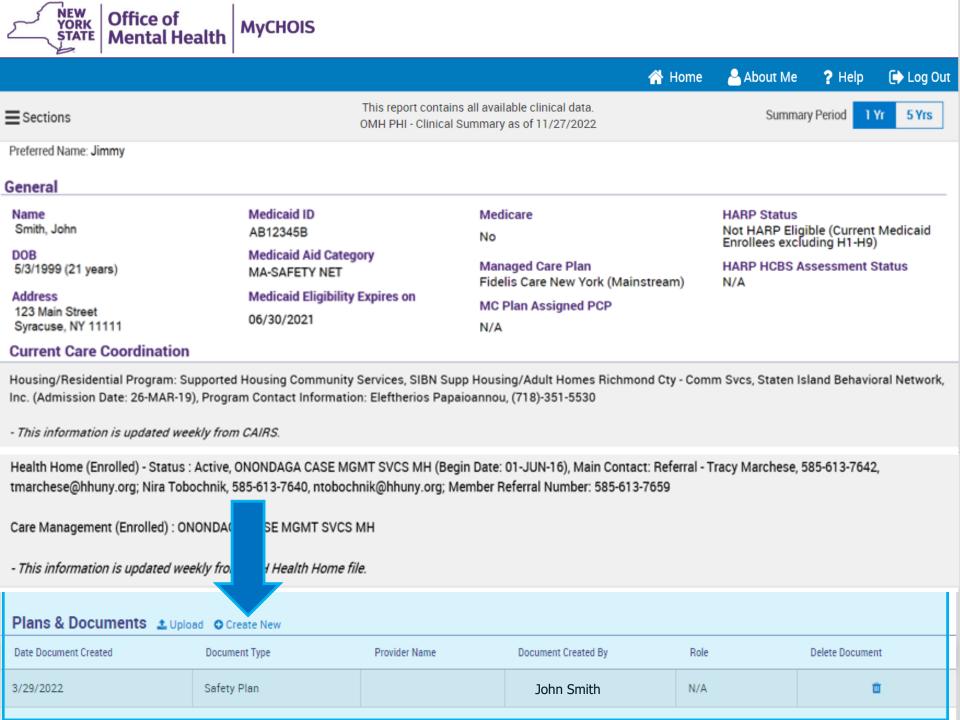
ealth

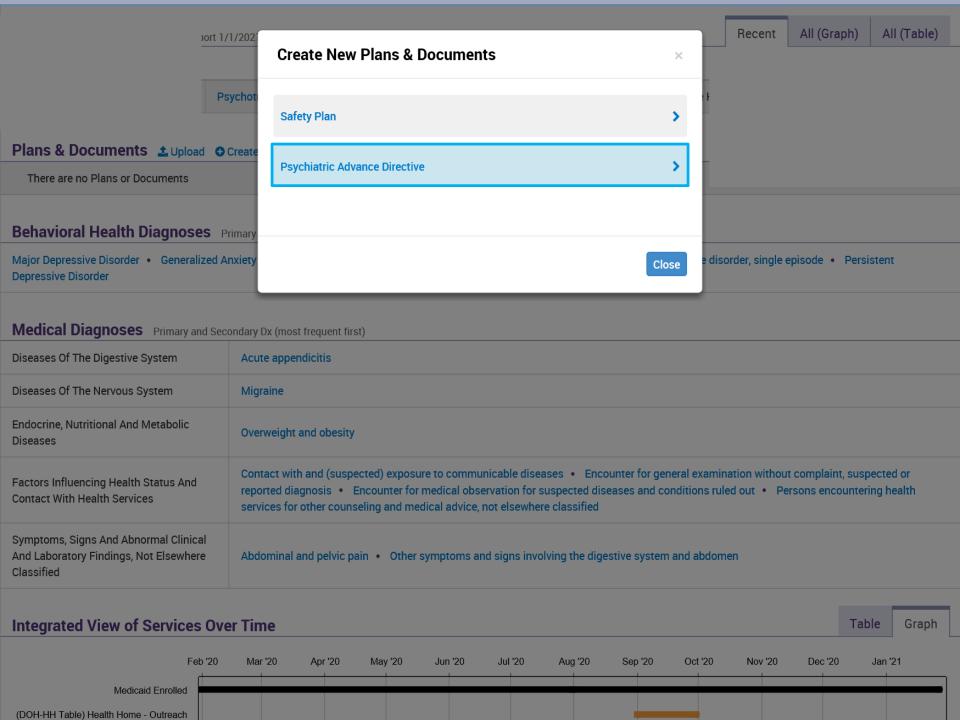
Z. Hullic	// THOIC //
3. Name	// Phone //
Step 5: Professionals or agencies I can co	ntact during a crisis:
1. Clinician Name	// Phone *
Clinician Emergency Contact #	*
2. Clinician Name	// Phone //
Clinician Emergency Contact#	
3. Local Urgent Care or Emergency Room	*
Address	*
Phone	*
4. Suicide Prevention Lifeline Phone: 1-800-273	TALK (8255)
Step 6: Making the environment safe (rem	oving or limiting access to lethal means):
1. *	
2.	
	K. Brown, is reprinted with the express permission of the authors. No portion of the Safety Plan Template may be reproduced authors at bhs2@columbia.edu or gregbrow@mail.med.upenn.edu.
he one thing that is most important to me and w	orth living for is:
nportant: This document will be accessible for the in	dividual client and/or provider agency involved in creating it. Other provider agencies may view only with client

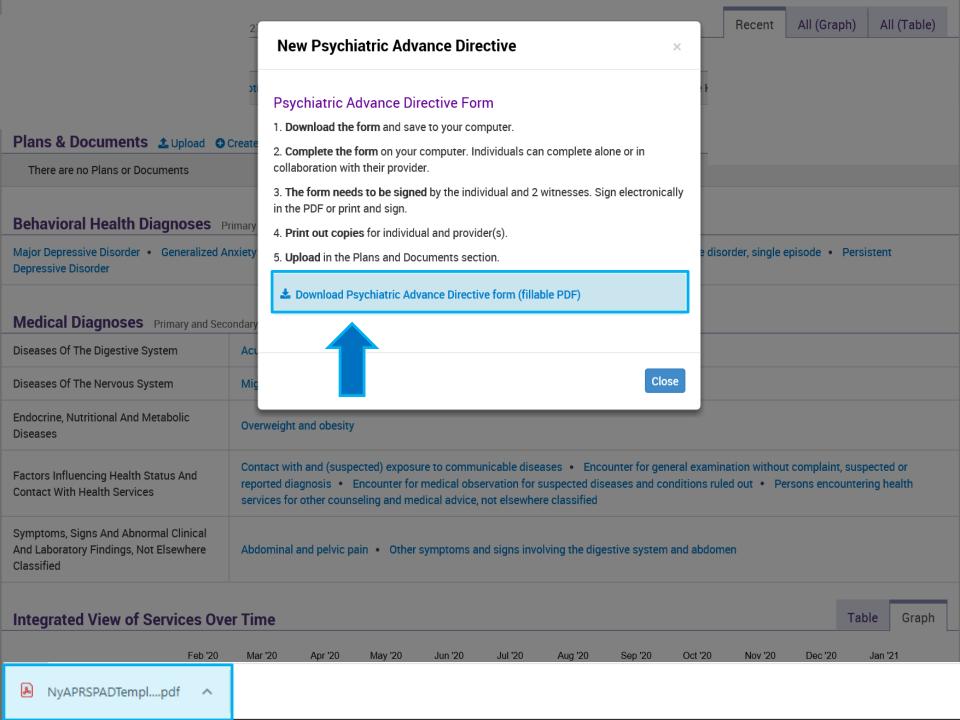
Submit

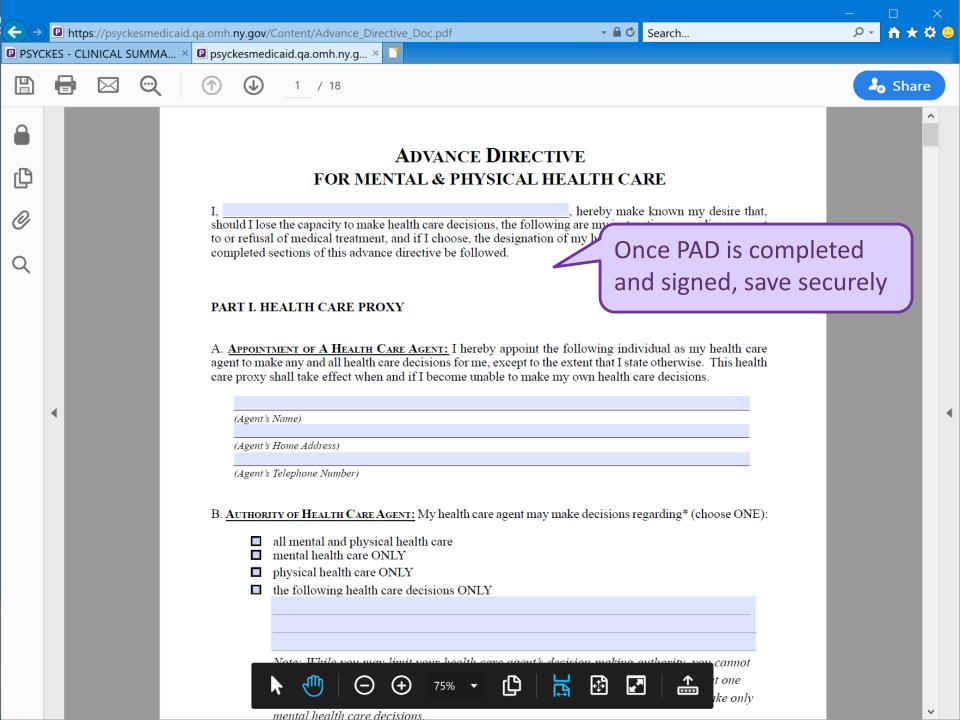
onsent or in a clinical emergency.

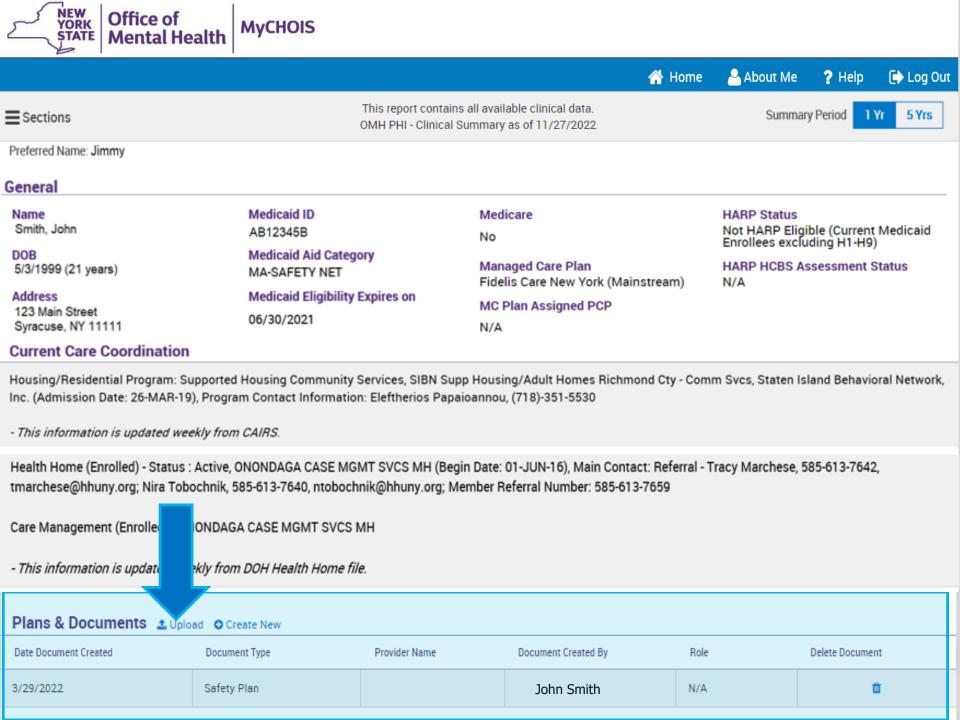
th

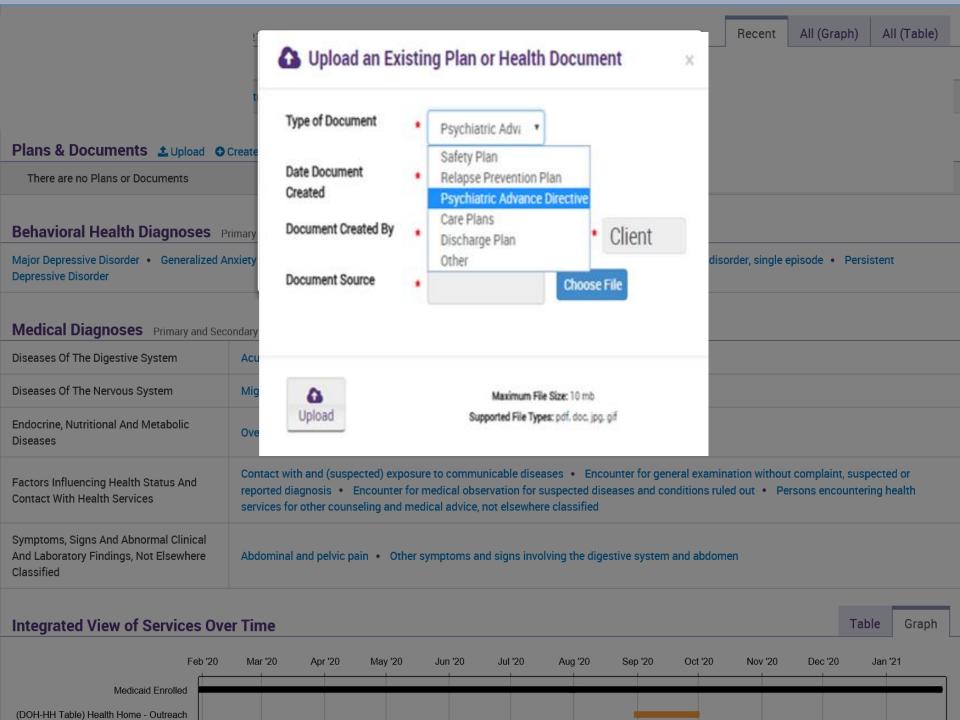


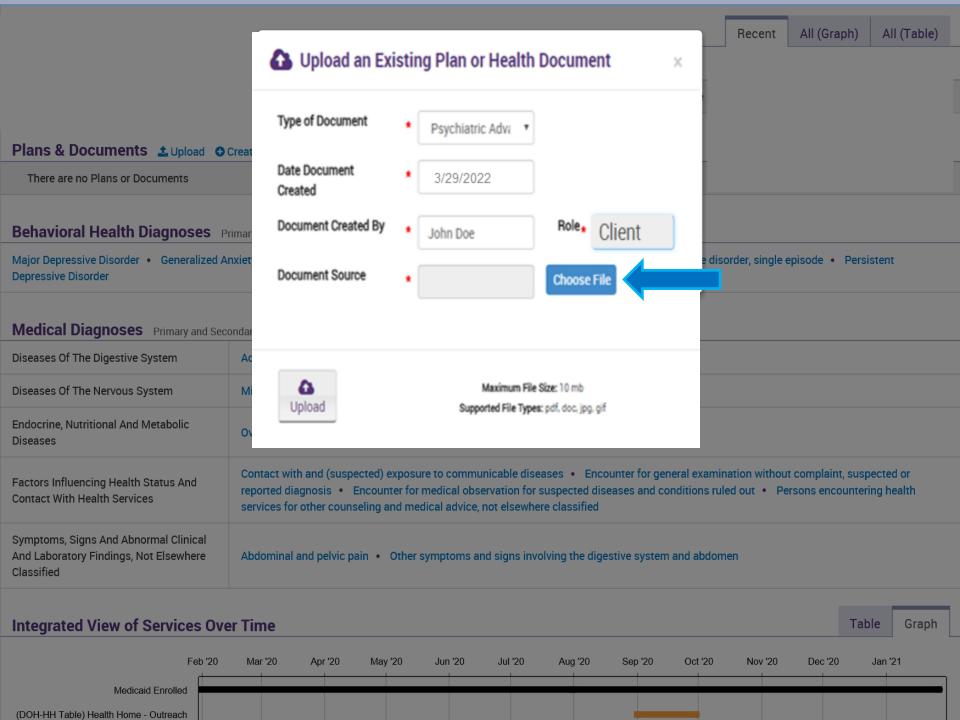


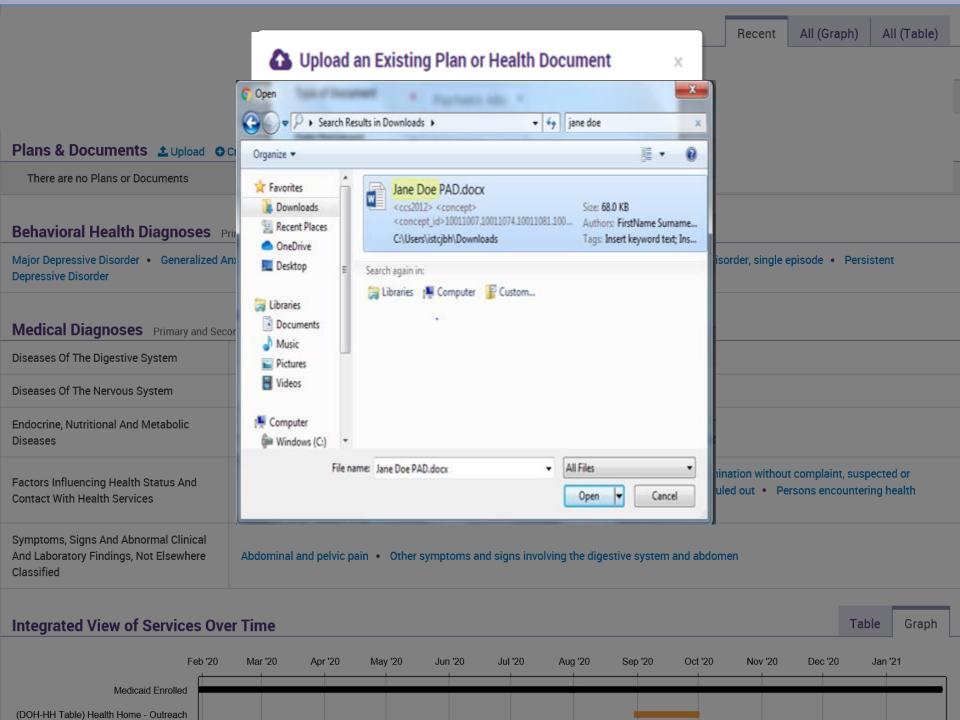


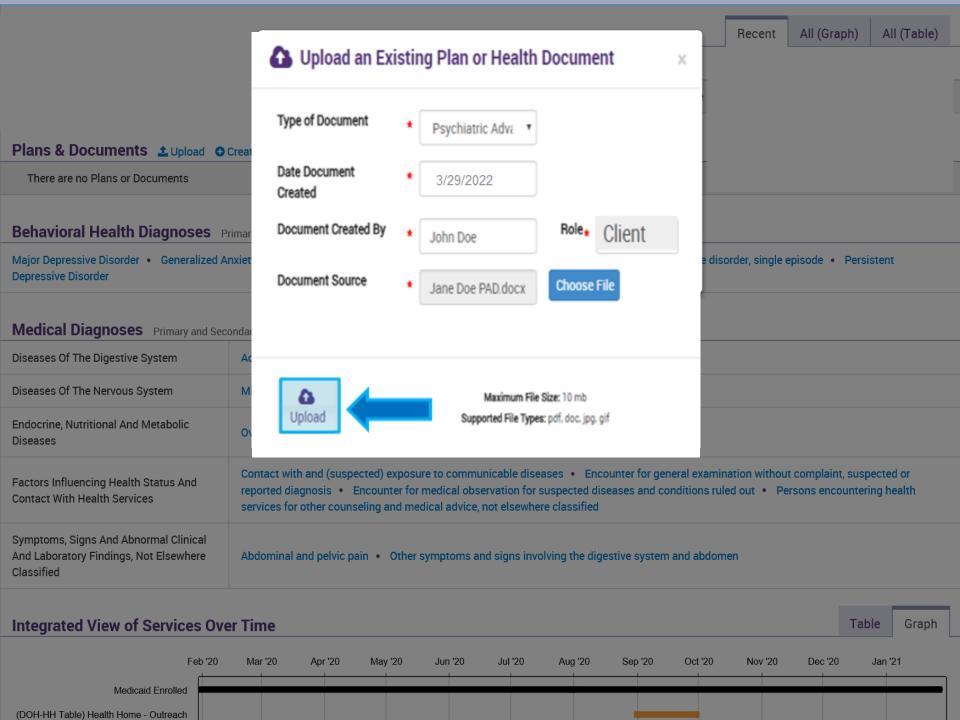


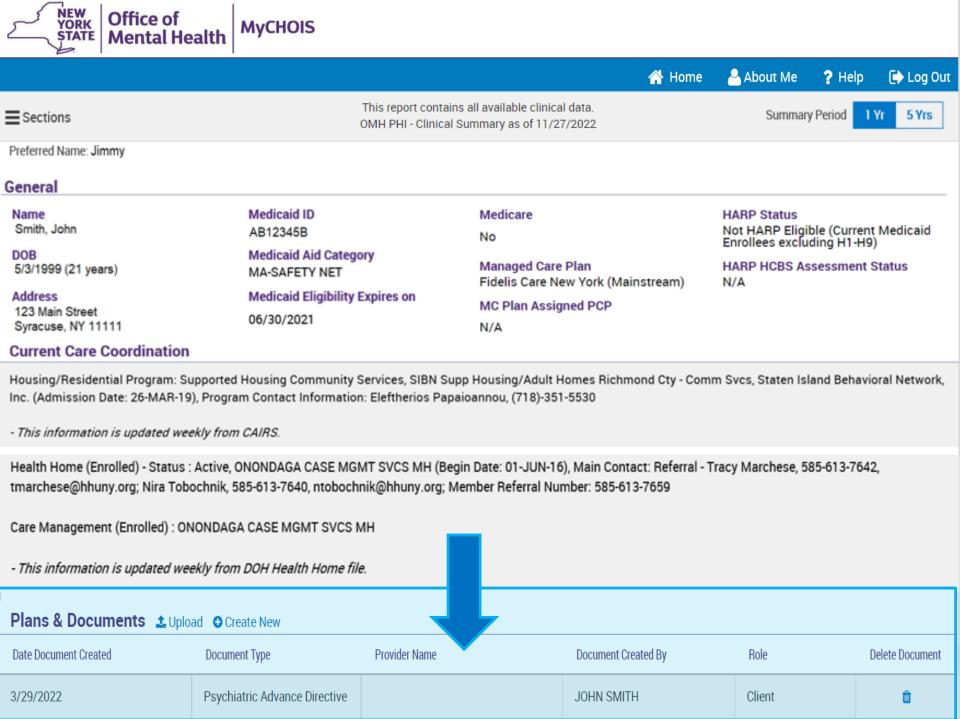












Future MyCHOIS Consumer Mobile app!



MyCHOIS Consumer Mobile App

- PSYCKES is currently in the process of developing a new MyCHOIS Consumer Mobile app to provide clients another method to access their data and resources
- We are looking for people with lived experience to provide valuable feedback on prospective design concepts and features as well as share ideas on what they would like to see in a mobile app that contains their health data
- If you are interested in participating, please contact the PSYCKES Help Desk at <u>PSYCKES-Help@omh.ny.gov</u> and provide your contact information, including an email address and/or phone number

Training & Technical Assistance



PSYCKES Training

- PSYCKES website: www.psyckes.org
- MyCHOIS User Guides
 - MyCHOIS How-To Guide for Providers Creating Client Accounts
 - MyCHOIS How-To Guide for Clients to Request an Account and Login to MyCHOIS
- PSYCKES Recorded webinars
 - MyCHOIS Consumer Access for "My Treatment Data"
 - https://omh.ny.gov/omhweb/psyckes_medicaid/webinars/
 - Helpdesk Support
 - 9:00AM 5:00PM, Monday Friday
 - PSYCKES-Help@omh.ny.gov

